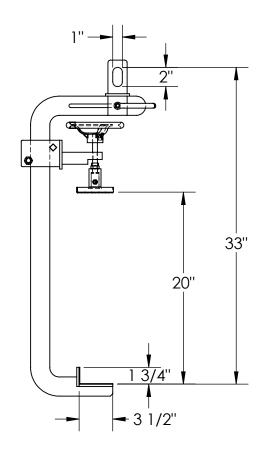
ROX WEIGHT: 21.70 lbs.

DOES NOT INCLUDE WEIGHT OF POWER OR PACKAGING!!!

*** ANY ADDITIONS, DELETIONS, OR OMISSIONS MUST BE CORRECTED ON THIS DRAWING AS THIS DRAWING WILL BE CONSIDERED ALL INCLUSIVE ***
ALL GRAPHICS PROVIDED ARE FOR REFERENCE ONLY. IF CERTAIN DIMENSIONS ARE CRITICAL PLEASE VERIFY THOSE DIMENSIONS WITH YOUR SALESPERSON



STANDARD FEATURES

MODEL NUMBER: CH-200-30 200 LBS. MAX. CAPACITY MAX. BLOCK HEIGHT: 20" MIN. BLOCK HEIGHT: 1 3/4"

HAND CRANK CLAMPING FIXTURE

CLAMP TO HAVE 3 1/2" OF ENGAGEMENT ON BLOCK

OVERALL HEADROOM: 33"

(BOTTOM OF CLAMP TO INSIDE OF LIFTING BAIL)

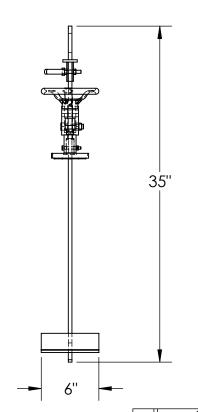
SLIDING ADJUSTABLE LIFTING BAIL 1" W x 2" H USABLE LIFTING EYE

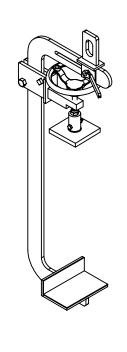
ALL STEEL CONSTRUCTION

TOUGH BAKED IN POWDER COATED YELLOW FINISH

SPECIAL FEATURES

NONE





DIMENSION TOLERANCE ± 1/4"

	I, THE UNDERSIGNED, AGREE THAT THE PRODUCT AS							
REPRESENTED SATISFIES DESIGN AND DIMENSION								
Α	REQUIREMENTS. I ALSO ACKNOWLEDGE MY DUTY TO							
P	CONFIRM PRODUCT AND INSTALLATION							
<u>.</u>	COMPLIANCE WITH ALL APPLICABLE FEDERAL, STATE							
A P P R	AND LOCAL REGULATIONS AND STANDARDS.							
	ANY MODIFIED UNITS ARE NON-RETURNABLE							
O I								
0 V	[] As drawn [] As marked							
Ă	Cignod: Data:							
- 1	Signed:Date:							
L	Deleted News							
	Printed Name:							
	LEAD TIME WILL START UPON RECEIPT OF SIGNED APPROVAL DRAWING							

			LEAD TIME WILL ST	ART UP	ON RECEIF	T OF SIGNED	APPROVAL DRAWI	NG
FOR INTERNAL USE ONLY						P.O.# X		
PROJECT SIGN OFF SALES			VESTIL MANUFACTURING			W.O.# X		
ENG.		DRAW	^{/N BY:} SJG			05/201/	SALES: X	
FAB.		REFERE	ENCE: X			SCALE: 1:10		
POWER		QUOTI	ED LEAD TIME: X		QUOTE #		49-007-031	