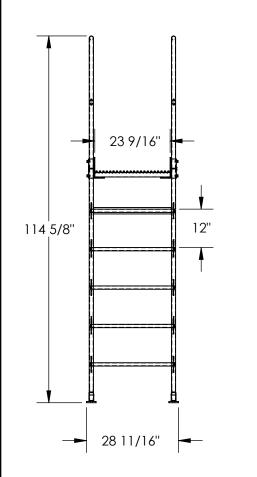
CROSS OVER LADDER, VERTICAL - COLV-6-70-8 APPROX WEIGHT: 229.27 lbs. DOES NOT INCLUDE WEIGHT OF POWER OR PART *** ANY ADDITIONS, DELETIONS, OR OMISSIONS MUST BE CORRECTED ON THIS DRAWING AS THIS DRAWING WILL BE CONSIDERED ALL INCLUSIVE ***

ALL GRAPHICS PROVIDED ARE FOR REFERENCE ONLY. IF CERTAIN DIMENSIONS ARE CRITICAL PLEASE VERIFY THOSE DIMENSIONS WITH YOUR SALESPERSON



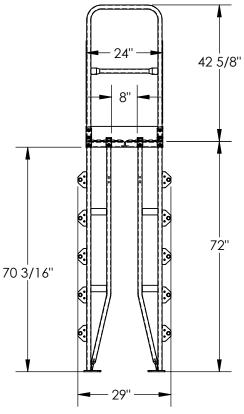
STANDARD FEATURES

OVERALL SIZE IS

MODEL NUMBER IS COLV-6-70-8

28 11/16"W x 29" L x 114 5/8" H CLEARANCE SPAN IS 8" x 70 3/16" **TOP PLATFORM HEIGHT IS 72"** STEP HEIGHT SPACING IS 12" STEP & PLATFORM WIDTH IS 23 9/16" HANDRAIL HEIGHT IS 42 5/8" PLATFORM LENGTH IS 24" ALL PLATFORM STEPS ARE SERRATED STEEL TOP HALF OF STEPS COVERED IN GRIP MATERIAL KNOCK DOWN HANDRAILING (UNIT SHIPS KNOCKED DOWN, ASSEMBLY REQUIRED) **UNIFORM CAPACITY IS 500 LBS**

TOUGH BAKED IN POWDER COATED YELLOW FINISH



NOTE

NONE

UNIT MUST BE ANCHORED TO THE FLOOR!!! Ø9/16" MOUNTING HOLES **4 TOTAL MOUNTING HOLES** PER STANDARD UNIT 1 MOUNTING HOLE PER CORNER **BRACKET**

SPECIAL FEATURES

FOR INTERNAL USE ONLY PROJECT SIGN OFF **SALES** ENG. FAB. QUOTED LEAD TIME: $_{
m Y}$ POWER

A P

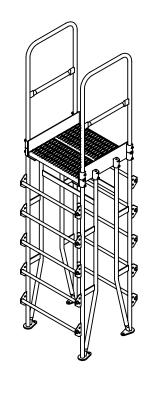
Ρ

R

0

V

Α



DIMENSION TOLERANCE ± 1/4"

44-007-615

I, THE UNDERSIGNED, AGREE THAT THE PRODUCT AS
REPRESENTED SATISFIES DESIGN AND DIMENSION
REQUIREMENTS. I ALSO ACKNOWLEDGE MY DUTY TO
CONFIRM PRODUCT AND INSTALLATION
CONTINUE RODUCT AND INSTALLATION
COMPLIANCE WITH ALL APPLICABLE FEDERAL, STATE
COMI LIANCE WITH ALL ATTECABLE FLOERAL, STATE
AND LOCAL REGULATIONS AND STANDARDS.
AND LOCAL REGULATIONS AND STANDARDS.
ANNAMADIELED UNITO ADE NON DETUDNADO
ANY MODIFIED UNITS ARE NON-RETURNABLE

[] As drawn [] As marked Signed: Printed Name:

LEAD TIME WILL START UPON RECEIPT OF SIGNED APPROVAL DRAWING

DISTRIBUTOR'S NAME:	P.O.# X
VESTIL MANUFACTURING	W.O.# X

DRAWN BY: BCN SALES: X 5/21/2018 SCALE: 1:30 FILE NAME:

Χ

QUOTE #