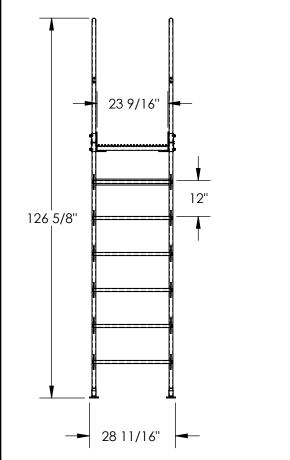
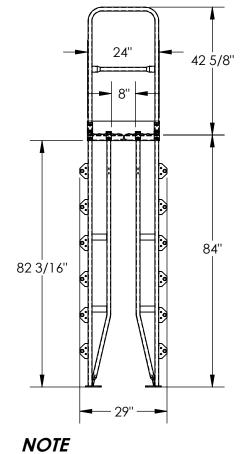
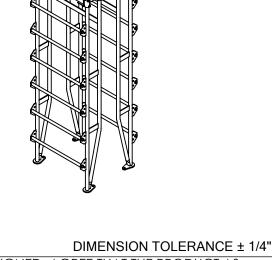
CROSS OVER LADDER, VERTICAL - COLV-7-82-8 *** ANY ADDITIONS, DELETIONS, OR OMISSIONS MUST BE CORRECTED ON THIS DRAWING AS THIS DRAWING WILL BE CONSIDERED ALL INCLUSIVE ***

APPROX WEIGHT: 248.84 lbs.

ALL GRAPHICS PROVIDED ARE FOR REFERENCE ONLY. IF CERTAIN DIMENSIONS ARE CRITICAL PLEASE VERIFY THOSE DIMENSIONS WITH YOUR SALESPERSON







STANDARD FEATURES

MODEL NUMBER IS COLV-7-82-8 **OVERALL SIZE IS** 28 11/16"W x 29" L x 126 5/8" H CLEARANCE SPAN IS 8" x 82 3/16" **TOP PLATFORM HEIGHT IS 84"** STEP HEIGHT SPACING IS 12" STEP & PLATFORM WIDTH IS 23 9/16" HANDRAIL HEIGHT IS 42 5/8" PLATFORM LENGTH IS 24" ALL PLATFORM STEPS ARE SERRATED STEEL TOP HALF OF STEPS COVERED IN GRIP MATERIAL KNOCK DOWN HANDRAILING (UNIT SHIPS KNOCKED DOWN, ASSEMBLY REQUIRED)

TOUGH BAKED IN POWDER COATED YELLOW FINISH

UNIFORM CAPACITY IS 500 LBS

UNIT MUST BE ANCHORED TO THE FLOOR!!! Ø9/16" MOUNTING HOLES 4 TOTAL MOUNTING HOLES PER STANDARD UNIT 1 MOUNTING HOLE PER CORNER

SPECIAL

BRACKET

NONE

FEATURES		
	FOR INTERNAL USE ONLY PROJECT SIGN OFF	
	SALES	
	ENG.	
	FAB.	
	P∩WFR	

Ρ

Ρ

R

0

V

Α

Quoted lead time: $_{
m Y}$

I, THE UNDERSIGNED, AGREE THAT THE PRODUCT AS REPRESENTED SATISFIES DESIGN AND DIMENSION REQUIREMENTS. I ALSO ACKNOWLEDGE MY DUTY TO CONFIRM PRODUCT AND INSTALLATION COMPLIANCE WITH ALL APPLICABLE FEDERAL, STATE AND LOCAL REGULATIONS AND STANDARDS. ANY MODIFIED UNITS ARE NON-RETURNABLE

[] As drawn [] As marked

Signed: Date: **Printed Name:**

LEAD TIME WILL START UPON RECEIPT OF SIGNED APPROVAL DRAWING

DISTRIBUTOR'S NAME:

VESTIL MANUFACTURING W.O.#

DRAWN BY: BCN DATE: 5/2<u>1/2018</u> SALES: X reference: X SCALE: 1:32 FILE NAME:

Χ

QUOTE #

44-007-620