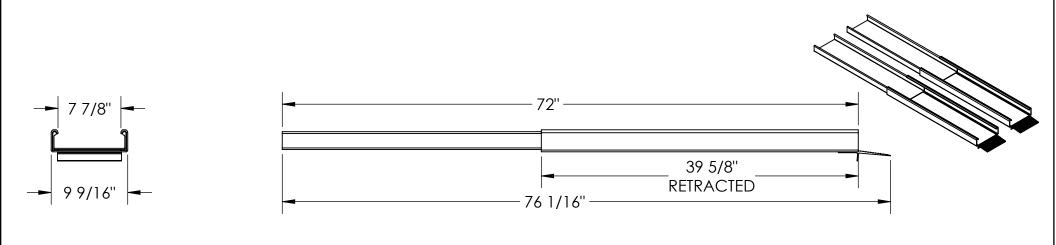
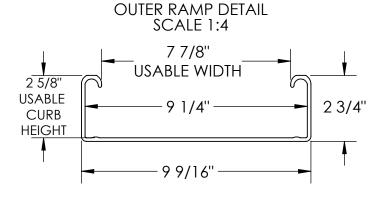
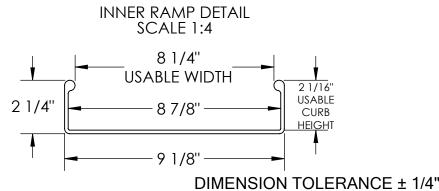
## TELESCOPING WHEEL CHAIR RAMP - D-TR-72

APPROX WEIGHT: 38.58 lbs.

\*\*\* ANY ADDITIONS, DELETIONS, OR OMISSIONS MUST BE CORRECTED ON THIS DRAWING AS THIS DRAWING WILL BE CONSIDERED ALL INCLUSIVE \*\*\* ALL GRAPHICS PROVIDED ARE FOR REFERENCE ONLY. IF CERTAIN DIMENSIONS ARE CRITICAL PLEASE VERIFY THOSE DIMENSIONS WITH YOUR SALESPERSON







## STANDARD FEATURES

**MODEL NUMBER: D-TR-72** 

CAPACITY: 550 LBS. **USABLE LENGTH: 72"** 

**OVERALL LENGTH: 76 1/16"** RETRACTED LENGTH: 39 5/8"

**USABLE WIDTH: 7 7/8" OVERALL WIDTH:9 9/16" ALUMINUM CONSTRUCTION** 

SPECIAL FEATURES

**NONE** 

I, THE UNDERSIGNED, AGREE THAT THE PRODUCT AS REPRESENTED SATISFIES DESIGN AND DIMENSION REQUIREMENTS. I ALSO ACKNOWLEDGE MY DUTY TO CONFIRM PRODUCT AND INSTALLATION COMPLIANCE WITH ALL APPLICABLE FEDERAL, STATE AND LOCAL REGULATIONS AND STANDARDS.

## ANY MODIFIED UNITS ARE NON-RETURNABLE [ ] As drawn [ ] As marked

Signed: Date:

Printed Name: LEAD TIME WILL START UPON RECEIPT OF SIGNED APPROVAL DRAWING

	FOR INTERNAL USE ONLY PROJECT SIGN OFF					P.O.# X
						W.O.# X
	SALES		DRAWN BY: SJG	DATE:		SALES: V
	ENG.			4/25/2018		Χ
	FAB.		reference: X		SCALE: 1:12	
	POWER		QUOTED LEAD TIME: X	QUOTE #		18-007-329

Ρ

Ρ

R

0

V

Α