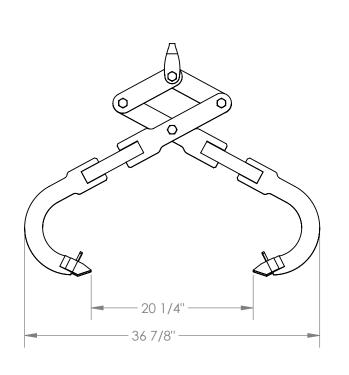
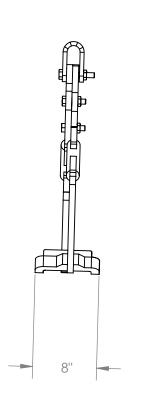
*** ANY ADDITIONS, DELETIONS, OR OMISSIONS MUST BE CORRECTED ON THIS DRAWING AS THIS DRAWING WILL BE CONSIDERED ALL INCLUSIVE *** ALL GRAPHICS PROVIDED ARE FOR REFERENCE ONLY. IF CERTAIN DIMENSIONS ARE CRITICAL PLEASE VERIFY THOSE DIMENSIONS WITH YOUR SALESPERSON.



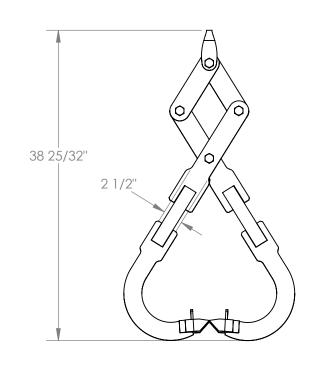


SALES

ENG.

FAB.

POWER



STANDARD FEATURES

MODEL NUMBER IS DLT-20 OVERALL WIDTH IS 36 7/8" USABLE WIDTH IS 20 1/4" **OVERALL LENGTH IS 8"** OVERALL HEIGHT IS 38 25/32" MAX CAPACITY IS 2000LBS

SPECIAL FEATURES

NONE

DIMENSION TOLERANCE + 1/4"

6/18/15

QUOTE #

Χ

SALES: X

49-007-005

SCALE: 1:12 FILE NAME:

			DIMENSION TOLLING			
	A P P R O V	REP REQUI COMI	UNDERSIGNED, AGREE THE RESENTED SATISFIES DESIGNED SATISFIES DESIGNEMENTS. I ALSO ACKNOWN CONFIRM PRODUCT AND PLIANCE WITH ALL APPLICATIONS SPECIAL UNITS ARE	ON AND DOWLEDGE O INSTALLA CABLE FED AND STAN	MENSION MY DUTY TO ATION DERAL, STATE NDARDS. ETURNABLE	
	A	Signed:_			_Date:	
	L		LEAD TIME WILL STAR OF SIGNED APPROVA		_	
OR INTERNAL USE ONLY	DISTRI	BUTOR'S NAMI	E:		P.O.# X	
PROJECT SIGN OFF	VESTIL MANUFACTURING				W.O.# Y	_
SAIFS					, X	

DRAWN BY: C.CLEMENS

QUOTED LEAD TIME: χ