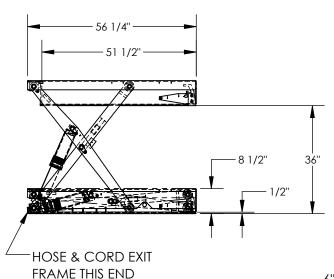
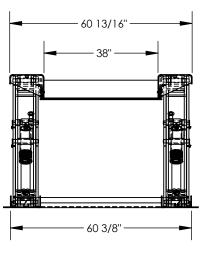
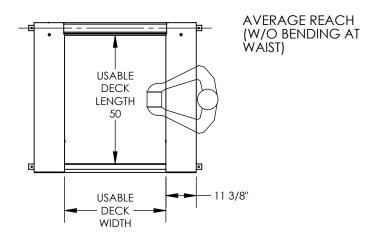
GROUND LIFT SCISSOR TABLE - EHLTG-3850-4-36

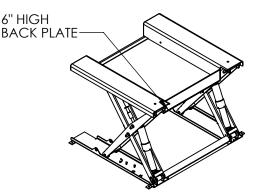
APPROX WEIGHT: 1256.95 lbs. DOES NOT INCLUDE WEIGHT OF POWER OR PACKAGING!!!

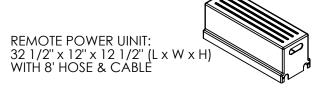
*** ANY ADDITIONS, DELETIONS, OR OMISSIONS MUST BE CORRECTED ON THIS DRAWING AS THIS DRAWING WILL BE CONSIDERED ALL INCLUSIVE *** ALL GRAPHICS PROVIDED ARE FOR REFERENCE ONLY. IF CERTAIN DIMENSIONS ARE CRITICAL PLEASE VERIFY THOSE DIMENSIONS WITH YOUR SALESPERSON











STANDARD FEATURES

MODEL NUMBER IS: EHLTG-3850-4-36 PLATFORM WIDTH (USABLE): 38" PLATFORM LENGTH (USABLE): 50"

OVERALL WIDTH: 60 13/16" OVERALL LENGTH: 56 1/4" PLATFORM RAISED HEIGHT: 36"

PLATFORM LOWERED HEIGHT: 1/2"

EXTERNAL POWER UNIT CAPACITY: 4,000 LBS.

DURABLE LIQUID PAINT BLUE FINISH

CONTROL IS FOOT SWITCH, 2 PEDAL, NEMA 1 WITH MINIMUM USABLE 8' STRAIGHT CORD

PLEASE CIRCLE SPECIFICATIONS:

ı⊢K∣							
O	VOIL	 	(12V	- DC	AC	POWER	
∥ V ∆	460	230	200	115	OLTAGE	MOTOR V	
	DEDICATED CIRCUIT REQUIRED 60Hz						
	EE	THR		INCL	hase -s	MOTOR P	
	TC	FOC)	HANE	OL —	CONTR	

Р

SPECIAL FEATURES NONE

DIMENSION TOLERANCE ± 1/4"

I, THE UNDERSIGNED, AGREE THAT THE PRODUCT AS REPRESENTED SATISFIES DESIGN AND DIMENSION REQUIREMENTS. I ALSO ACKNOWLEDGE MY DUTY TO CONFIRM PRODUCT AND INSTALLATION COMPLIANCE WITH ALL APPLICABLE FEDERAL, STATE AND LOCAL REGULATIONS AND STANDARDS

UNITS REQUIRING APPROVAL DRAWINGS OR MODIFIED ARE NON-RETURNABLE

[] As marked [] As drawn

Signed:	Date:	
Printed Name:_		

a	LEAD TIME WILL START UP	'ON RECEII	PT OF SIGNED	<u>APPROVAL DRAWIN</u>
	DISTRIBUTOR'S NAME:			P.O.# X
	VESTIL MANUFAC	W.O.# X		
	DRAWN BY: JWW	DATE: 10/	02/2013	SALES: X
	reference: X		SCALE: 1:32	
	QUOTED LEAD TIME: X	QUOTE #	X	04-007-102