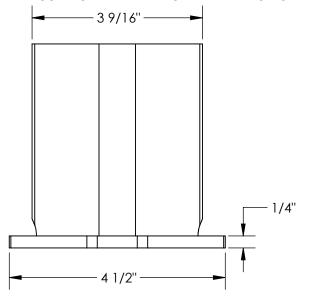
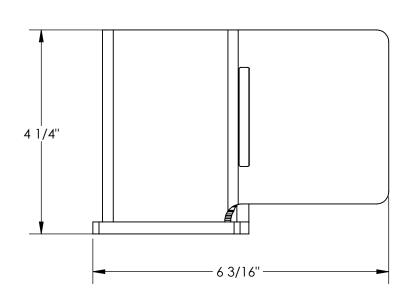
RACK UPRIGHT GUARD - G3-V4-YL

APPROX WEIGHT: 5 lbs.

DOES NOT INCLUDE WEIGHT OF POWER OR PACKAGING!!!

*** ANY ADDITIONS, DELETIONS, OR OMISSIONS MUST BE CORRECTED ON THIS DRAWING AS THIS DRAWING WILL BE CONSIDERED ALL INCLUSIVE ***
ALL GRAPHICS PROVIDED ARE FOR REFERENCE ONLY. IF CERTAIN DIMENSIONS ARE CRITICAL PLEASE VERIFY THOSE DIMENSIONS WITH YOUR SALESPERSON





Α

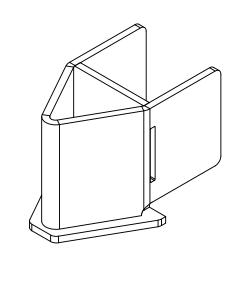
Ρ

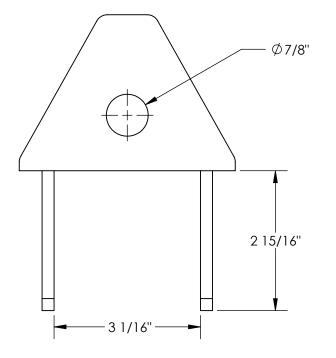
R

0

V

Α





STANDARD FEATURES MODEL NUMBER IS G3-V4-YL

OVERALL WIDTH IS 4 1/2"
USABLE WIDTH IS 3 1/16"
OVERALL LENGTH IS 6 3/16"
USABLE LENGTH IS 2 15/16"
OVERALL HEIGHT IS 4 1/4"
ONE \$\tilde{Q}\$ 7/8" MOUNTING
HOLE ON BOTTOM
TOUGH BAKED IN POWDER
COATED YELLOW FINISH

SPECIAL FEATURES NONE

FOR INTERNAL USE ONLY
PROJECT SIGN OFF
SALES
ENG.
FAB.
POWER

DIMENSION TOLERANCE ± 1/4"

I, THE UNDERSIGNED, AGREE THAT THE PRODUCT AS REPRESENTED SATISFIES DESIGN AND DIMENSION REQUIREMENTS. I ALSO ACKNOWLEDGE MY DUTY TO CONFIRM PRODUCT AND INSTALLATION COMPLIANCE WITH ALL APPLICABLE FEDERAL, STATE AND LOCAL REGULATIONS AND STANDARDS.

ANY MODIFIED LINITS ARE NON-RETURNABLE.

ANY MODIFIED UNITS ARE NON-RETURNABLE [] As drawn [] As marked

Signed: _____Date: ____

Printed Name:

LEAD TIME WILL START UPON RECEIPT OF SIGNED APPROVAL DRAWING

| DISTRIBUTOR'S NAME: | | | P.O.# X |
|---------------------|-----------|------------|------------|
| | | | W.O.# X |
| DRAWN BY: JWW | DATE: 5/1 | 7/2019 | SALES: X |
| reference: X | • | SCALE: 1:2 | FILE NAME: |
| QUOTED LEAD TIME: X | QUOTE # | | 23-007-706 |