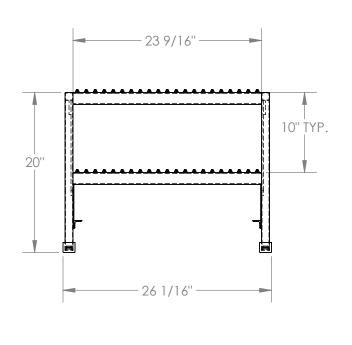
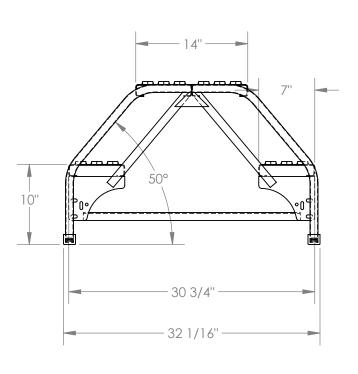
DOUBLE SIDED STEP LADDER, 2-STEP, GRIP STRUT - LAD-DD-26-2-G APPROX WEIGHT: 53.15 lbs. DOES NOT INCLUDE WEIGHT OF POWER OR PACKAGING!!!

*** ANY ADDITIONS, DELETIONS, OR OMISSIONS MUST BE CORRECTED ON THIS DRAWING AS THIS DRAWING WILL BE CONSIDERED ALL INCLUSIVE *** ALL GRAPHICS PROVIDED ARE FOR REFERENCE ONLY. IF CERTAIN DIMENSIONS ARE CRITICAL PLEASE VERIFY THOSE DIMENSIONS WITH YOUR SALESPERSON.



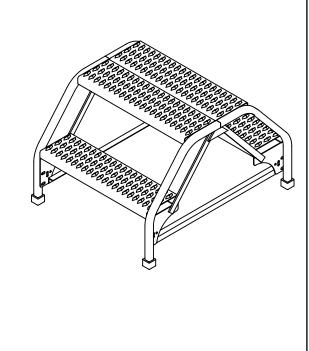


Α

Ρ

R

0



STANDARD FEATURES

MODEL NUMBER IS LAD-DD-26-2-G OVERALL WIDTH IS 26 1/16" USABLE WIDTH IS 23 9/16" **OVERALL LENGTH IS 32 1/16" USABLE LENGTH IS 30 3/4" OVERALL HEIGHT IS 20"** STEP DEPTH IS 7" **TOP PLATFORM DEPTH IS 14"** ANGLE OF INCLINE IS 50° STEP STYLE IS GRIP STRUT **COLOR IS VESTIL BLUE** MAX CAPACITY IS 350 LBS

NOTE

NONE

SPECIAL FEATURES

NONE

DIMENSION TOLERANCE ± 1/4"

I, THE UNDERSIGNED, AGREE THAT THE PRODUCT AS REPRESENTED SATISFIES DESIGN AND DIMENSION REQUIREMENTS. I ALSO ACKNOWLEDGE MY DUTY TO CONFIRM PRODUCT AND INSTALLATION COMPLIANCE WITH ALL APPLICABLE FEDERAL, STATE AND LOCAL REGULATIONS AND STANDARDS. ALL SPECIAL UNITS ARE NON-RETURNABLE

[] As drawn [] As marked

Signed: Date: LEAD TIME WILL START UPON RECEIPT

OF SIGNED APPROVAL DRAWING

	FOR INTERNAL USE ONLY					P.O.# X
	PROJECT SIGN OFF					W.O.# X
	SALES		DRAWN BY: B NOTHING OF	BY: DATE:		SALES: V
	ENG.				09/2014	^
	FAB.		reference: X		SCALE: 1:12	
	POWER		QUOTED LEAD TIME: χ	QUOTE #		44-007-510