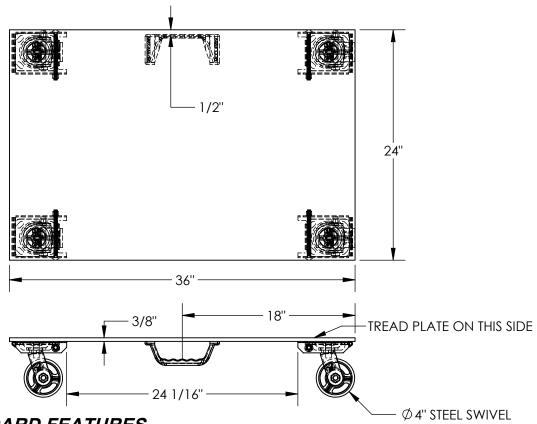
ALUMINUM PLATE DOLLY - PDA-2436-C-S-H

APPROX WEIGHT: 63.00 lbs.

*** ANY ADDITIONS, DELETIONS, OR OMISSIONS MUST BE CORRECTED ON THIS DRAWING AS THIS DRAWING WILL BE CONSIDERED ALL INCLUSIVE *** ALL GRAPHICS PROVIDED ARE FOR REFERENCE ONLY. IF CERTAIN DIMENSIONS ARE CRITICAL PLEASE VERIFY THOSE DIMENSIONS WITH YOUR SALESPERSON



STANDARD FEATURES

MODEL NUMBER IS: PDA-2436-C-S-H

OVERALL WIDTH IS: 24" USABLE WIDTH IS: 24" **OVERALL LENGTH IS: 36" USABLE LENGTH IS: 36"** OVERALL HEIGHT IS: 6"

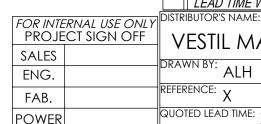
MAX CAPACITY IS: 2800 LBS

CASTERS: 4 - Ø4X2 STEEL SWIVEL CASTERS

ALUMINUM CONSTRUCTION

SPECIAL FEATURES

NONE



Α

Ρ

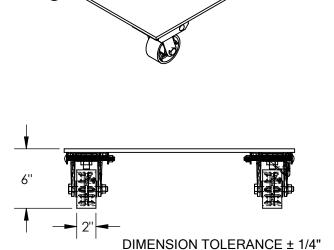
Ρ

R

0

V

Α



I, THE UNDERSIGNED, AGREE THAT THE PRODUCT AS REPRESENTED SATISFIES DESIGN AND DIMENSION REQUIREMENTS. I ALSO ACKNOWLEDGE MY DUTY TO CONFIRM PRODUCT AND INSTALLATION COMPLIANCE WITH ALL APPLICABLE FEDERAL, STATE AND LOCAL REGULATIONS AND STANDARDS.

ANY MODIFIED UNITS ARE NON-RETURNABLE

[] As drawn [] As marked Date: Signed:

Printed Name:

LEAD TIME WILL START UPON RECEIPT OF SIGNED APPROVAL DRAWING

Χ

7 20 112 77 11 (O17 (O10) (II) (O		/	(
		W.O.#	Χ
DRAWN BY: ALLI	DATE: 00 (01 (0011	SALES:	~

ALH 09/21/2011 REFERENCE:

SCALE: 1:10 FILE NAME: QUOTED LEAD TIME: χ QUOTE #

33-007-226

P.O.# 🗸