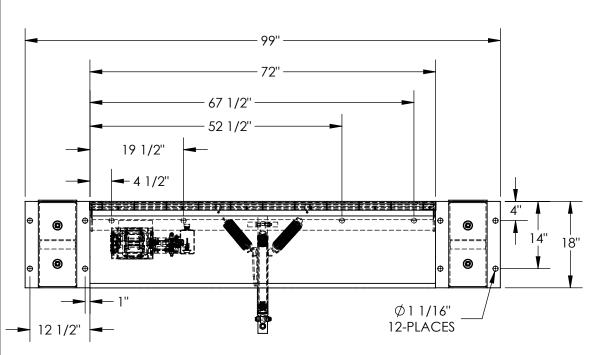
## **EDGE-O-DOCKLEVELER - PE-2572**

APPROX WEIGHT: 605.18 lbs

\*\*\* ANY ADDITIONS, DELETIONS, OR OMISSIONS MUST BE CORRECTED ON THIS DRAWING AS THIS DRAWING WILL BE CONSIDERED ALL INCLUSIVE \*\*\* ALL GRAPHICS PROVIDED ARE FOR REFERENCE ONLY. IF CERTAIN DIMENSIONS ARE CRITICAL PLEASE VERIFY THOSE DIMENSIONS WITH YOUR SALESPERSON

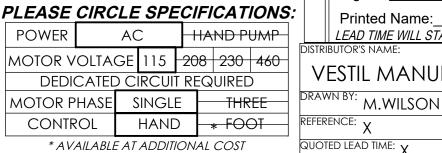


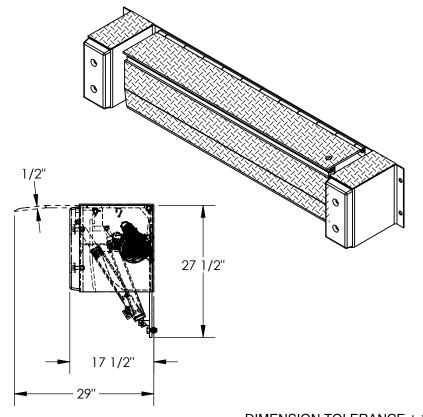
## STANDARD FEATURES

**MODEL NUMBER IS PE-2572 OVERALL WIDTH IS 99" DECK WIDTH IS 72" OVERALL DEPTH WITH RAMP OUT IS 29" BUMPER PROJECTION IS 17 1/2"** UNIFORM CAPACITY IS 25,000 lbs. 5" ABOVE / 5" BELOW SERVICE RANGE RECOMMENDED FOR DOCKS AT LEAST 48" HIGH. UNIT COMES WITH MOTOR, PUMP, CONTROL BOX, CYLINDER, HYDRAULIC LINES AND OIL. TREADPLATE RAMP & DECK CONSTRUCTION **DURABLE LIQUID PAINT BROWN FINISH** 

## SPECIAL FEATURES

NONE





DIMENSION TOLERANCE + 1/4"

W.O.#

SCALE: 1:20 FILE NAME:

SALES: X

06-007-011

			DIVILITO	ION TOLLIVINGE 1 1/4
	A P P R O V A	REPRES REQUIRE/ COMPLI, AND <b>UNITS F</b>	IDERSIGNED, AGREE THAT T SENTED SATISFIES DESIGN AN MENTS. I ALSO ACKNOWLEI DNFIRM PRODUCT AND INS <sup>3</sup> ANCE WITH ALL APPLICABLE LOCAL REGULATIONS AND REQUIRING APPROVAL ODIFIED ARE NON-RE <sup>5</sup> [ ] As drawn [ ] A	ND DIMENSION DGE MY DUTY TO FALLATION E FEDERAL, STATE STANDARDS. L DRAWINGS OR TURNABLE
	L	Signed:		Date:
•		Printed Na	me:	
		LEAD TIME W	ILL START UPON RECEIPT OF SIG	GNED APPROVAL DRAWING
DISTRIBUTOR'S NAME:				P.O.# 🗸

QUOTE #

12/19/2012

VESTIL MANUFACTURING