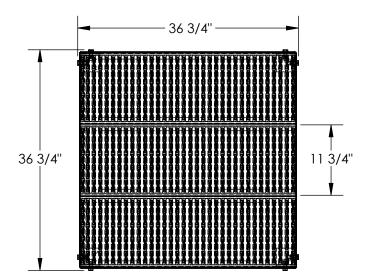
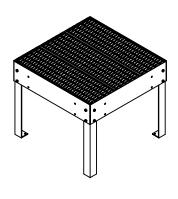
## PERSONNEL WORK PLATFORM - PWPS-30-3636-BK

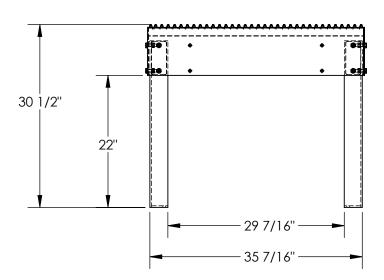
APPROX WEIGHT: 164 lbs.

DOES NOT INCLUDE WEIGHT OF POWER OR PACKAGING!!!

\*\*\*ANY ADDITIONS, DELETIONS, OR OMISSIONS MUST BE CORRECTED ON THIS DRAWING AS THIS DRAWING WILL BE CONSIDERED ALL INCLUSIVE\*\*\*







ALL GRAPHICS PROVIDED ARE FOR REFERENCE ONLY. IF CERTAIN DIMENSIONS ARE CRITICAL PLEASE VERIFY THOSE DIMENSIONS WITH YOUR SALESPERSON

DIMENSION TOLERANCE ± 1/4"

## STANDARD FEATURES

MODEL NUMBER IS PWPS-30-3636-BK CAPACITY IS 500lbs OVERALL WIDTH IS 36 3/4" OVERALL LENGTH IS 36 3/4" OVERALL HEIGHT IS 30 1/2" TOUGH BAKED IN POWDER COATED BLACK FINISH

SHIPS KNOCKED DOWN WITH ASSEMBLY HARDWARE

## SPECIAL FEATURES NONE

Α	
Ρ	
Ρ	
R	
0	
٧	
Α	
L	

I, THE UNDERSIGNED, AGREE THAT THE PRODUCT AS
REPRESENTED SATISFIES DESIGN AND DIMENSION
REQUIREMENTS. I ALSO ACKNOWLEDGE MY DUTY TO
CONFIRM PRODUCT AND INSTALLATION
COMPLIANCE WITH ALL APPLICABLE FEDERAL, STATE
AND LOCAL REGULATIONS AND STANDARDS.
LINITO DECLUDINO ADDOCVAL DOAMINOS

UNITS REQUIRING APPROVAL DRAWINGS OR MODIFIED ARE NON-RETURNABLE

[ ] As drawn [ ] As marked

Signed:	Date:		
Printed Name:			

		LEAD TIME WILL START UP	PON RECEI	PT OF SIGNED	<u>APPROVAL</u>	DRAWING
		BUTOR'S NAME:			P.O.# X	
V LOTTE TVIT (I VOTT VOTOICII VO					W.O.# X	
		<sup>/N BY:</sup> NBE	DATE: 2/0	14/2UZ I	SALES: X	
	EFER	ENCE: X		SCALE: 1:16		
	TOU	ED LEAD TIME: X	QUOTE #		44-007-6	94