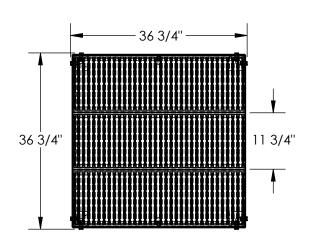

PERSONNEL WORK PLATFORM - PWPS-50-3636-BK

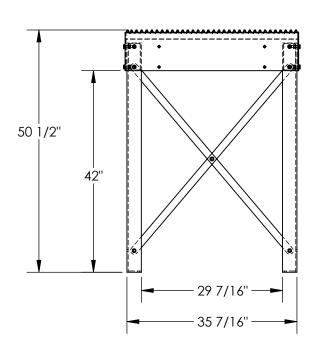
APPROX WEIGHT: 219 lbs.

DOES NOT INCLUDE WEIGHT OF POWER OR PACKAGING!!!

ANY ADDITIONS, DELETIONS, OR OMISSIONS MUST BE CORRECTED ON THIS DRAWING AS THIS DRAWING WILL BE CONSIDERED ALL INCLUSIVE







ALL GRAPHICS PROVIDED ARE FOR REFERENCE ONLY. IF CERTAIN DIMENSIONS ARE CRITICAL PLEASE VERIFY THOSE DIMENSIONS WITH YOUR SALESPERSON

DIMENSION TOLERANCE ± 1/4"

STANDARD FEATURES

MODEL NUMBER IS PWPS-50-3636-BK CAPACITY IS 500lbs OVERALL WIDTH IS 36 3/4" OVERALL LENGTH IS 36 3/4" OVERALL HEIGHT IS 50 1/2" TOUGH BAKED IN POWDER COATED BLACK FINISH

SHIPS KNOCKED DOWN WITH ASSEMBLY HARDWARE

SPECIAL FEATURES NONE

Α	
Р	
Р	
R	
0	
V	
Α	
L	

I, THE UNDERSIGNED, AGREE THAT THE PRODUCT AS REPRESENTED SATISFIES DESIGN AND DIMENSION REQUIREMENTS. I ALSO ACKNOWLEDGE MY DUTY TO CONFIRM PRODUCT AND INSTALLATION COMPLIANCE WITH ALL APPLICABLE FEDERAL, STATE AND LOCAL REGULATIONS AND STANDARDS.

UNITS REQUIRING APPROVAL DRAWINGS OR MODIFIED ARE NON-RETURNABLE

[] As drawn [] As marked

Signed:	Date:		
Printed Name:			

_		LEAD TIME WILL START UP	<u>PON RECEII</u>	<u>PT OF SIGNED</u>	APPROVAL L	<u>DRAWING</u>
	DISTRIE	BUTOR'S NAME:			P.O.# X	
					W.O.# X	
L		' ^{N BY:} NBE	DATE: 2/0	4/2021	SALES: X	
F	REFERE	ENCE: X		SCALE: 1:20		
(ITOUG	ED LEAD TIME: X	QUOTE #		44-007-69	76