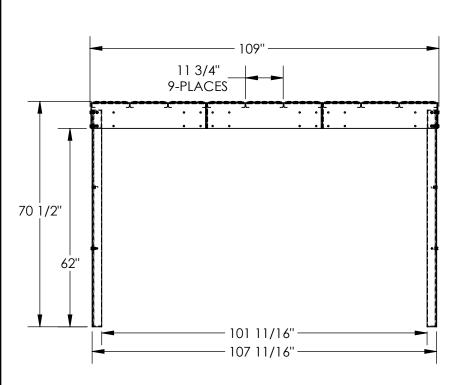
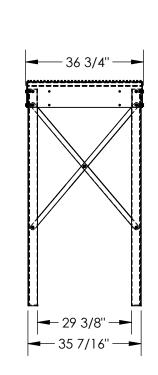
PERSONNEL WORK PLATFORM - PWPS-70-36108-BK

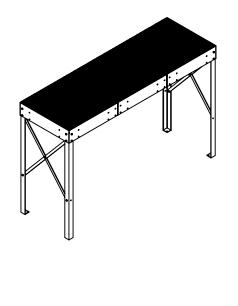
APPROX WEIGHT: 467 lbs.

DOES NOT INCLUDE WEIGHT OF POWER OR PACKAGING!!!

*** ANY ADDITIONS, DELETIONS, OR OMISSIONS MUST BE CORRECTED ON THIS DRAWING AS THIS DRAWING WILL BE CONSIDERED ALL INCLUSIVE ***
ALL GRAPHICS PROVIDED ARE FOR REFERENCE ONLY. IF CERTAIN DIMENSIONS ARE CRITICAL PLEASE VERIFY THOSE DIMENSIONS WITH YOUR SALESPERSON







STANDARD FEATURES

MODEL NUMBER IS PWPS-70-36108-BK OVERALL WIDTH IS 109" OVERALL LENGTH IS 36 3/4" OVERALL HEIGHT IS 70 1/2" MAX CAPACITY IS 500LBS TOUGH BAKED IN POWDER COATED BLACK FINISH

SHIPS KNOCKED DOWN WITH ASSEMBLY HARDWARE

SPECIAL FEATURES

NONE

DIMENSION TO				OLERANCE ± 1/4"
A P P R O V A	I, THE UNDERSIGNED, AGREE THAT THE PRODUCT AS REPRESENTED SATISFIES DESIGN AND DIMENSION REQUIREMENTS. I ALSO ACKNOWLEDGE MY DUTY TO CONFIRM PRODUCT AND INSTALLATION COMPLIANCE WITH ALL APPLICABLE FEDERAL, STATE AND LOCAL REGULATIONS AND STANDARDS. UNITS REQUIRING APPROVAL DRAWINGS O			
L	Signed:			_Date:
Printed Name: LEAD TIME WILL START UPON RECEIPT OF SIGNED APPROVAL DRA				APPROVAL DRAWING
DISTRIBUTOR'S NAME:				P.O.# X
VESTIL MANUFACTURING				W.O.# X
DRAWN BY: NBE		02/04/2021		SALES: X
REFERENCE: X SCALE: 1:30				FILE NAME:
QUOT	ED LEAD TIME: X	QUOTE #	1	44-007-708