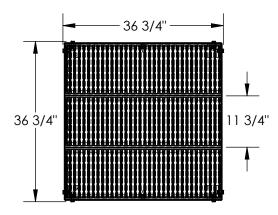
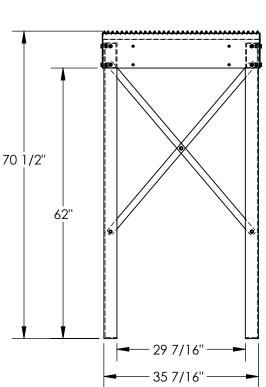
## PERSONNEL WORK PLATFORM - PWPS-70-3636-BK

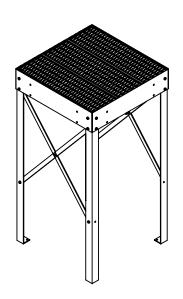
APPROX WEIGHT: 252 lbs.

DOES NOT INCLUDE WEIGHT OF POWER OR PACKAGING!!!

\*\*\*ANY ADDITIONS, DELETIONS, OR OMISSIONS MUST BE CORRECTED ON THIS DRAWING AS THIS DRAWING WILL BE CONSIDERED ALL INCLUSIVE\*\*\*







ALL GRAPHICS PROVIDED ARE FOR REFERENCE ONLY. IF CERTAIN DIMENSIONS ARE CRITICAL PLEASE VERIFY THOSE DIMENSIONS WITH YOUR SALESPERSON

DIMENSION TOLERANCE ± 1/4"

## STANDARD FEATURES

MODEL NUMBER IS PWPS-70-3636-BK CAPACITY IS 500lbs OVERALL WIDTH IS 36 3/4" OVERALL LENGTH IS 36 3/4" OVERALL HEIGHT IS 70 1/2" TOUGH BAKED IN POWDER COATED BLACK FINISH

SHIPS KNOCKED DOWN WITH ASSEMBLY HARDWARE

## SPECIAL FEATURES NONE

Α	
Ρ	
Ρ	
R	
0	
٧	
Α	
L	

I, THE UNDERSIGNED, AGREE THAT THE PRODUCT AS REPRESENTED SATISFIES DESIGN AND DIMENSION REQUIREMENTS. I ALSO ACKNOWLEDGE MY DUTY TO CONFIRM PRODUCT AND INSTALLATION COMPLIANCE WITH ALL APPLICABLE FEDERAL, STATE AND LOCAL REGULATIONS AND STANDARDS.

UNITS REQUIRING APPROVAL DRAWINGS OR MODIFIED ARE NON-RETURNABLE

	[ ] As drawn		
Signed:_		Date:	

	Printed Name:
l	LEAD TIME WILL STADT LIDON DESCRIPT OF SIGNED ARROUND DRAWING

LEAD TIME WILL START UP	<u>PON RECEIPT OF SIGNE</u>	
DISTRIBUTOR'S NAME:		P.O.# X
VESTIL MANUFAC	_	W.O.# X
DRAWN BY: NBE	DATE: 2/04/2021	SALES: X
EFERENCE: X	SCALE: 1:2	
QUOTED LEAD TIME: X	QUOTE #	44-007-698